3-way Diverter Valve Volume Control with Shared Function & Shut Off



Model #: J-20689



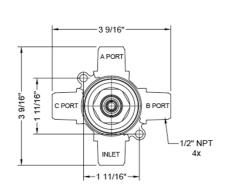
FEATURES:

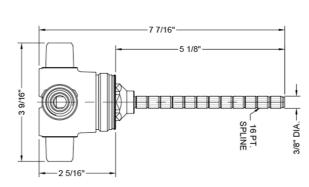
- J-20689 three way diverter consists of inlet for water & three outlets. Valve has shared output capabilities. For example shower and handshower operating at the same time. See table for operations.
- · Valve has built-in volume control to turn water on & off
- 1/2" NPT male fittings
- · Ceramic cartridge
- 5" long stem & escutcheon nipple for deep wall installations can be cut to length
- 12 GPM flow @ 60 PSI

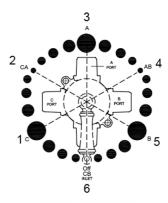
NOTE: THREE WAY DIVERTER CAN BE USED AS TWO WAY DIVERTER BY CAPPING ANY SINGLE PORT OR A VOLUME CONTROL BY CAPPING ANY TWO PORTS.

AVAILABLE FINISHES:

SPECIFICATION DRAWING:







VALVE OPERATION

Lever Position	Output
1	C Port
2	A + C Port
3	A Port
4	A + B Port
5	B Port
6	Off